marcy.

There for you from the start.









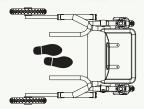




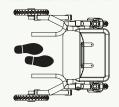
I am your anterior walking aid, and will assist you in your very first attempts


to walk. I can hardly wait to start off with you! I will support your balance and simultaneously train your torso musculature. You can adapt my wheelbase to suit: if you adjust it so that it is somewhat shorter, I become highly manoeuvrable and you can move me better. I give you more security and support with a long wheelbase. If you find it hard to walk in a straight line, I am happy to assist you with my direction locks.













marcy.





Optional parking handbrake provide you with more safety and control - also in combination with the forearm supports.



Frame colours Size 0

















Data	Size 0	Size 1	Size 2	Size 3
Handle height	11.7"-18.3"	14.8"-23"	20.6"-29.25"	24.5"-34.3"
Height of forearm rests	15.9"-22.6"	19.1"-27.3"	24.5"-33.1"	28.4"-38.2"
Handle spacing	7"-12.4"	8.5"-14"	11.7"-17.1"	14"-19.5"
Seat height	9.75"	11.7"	17.5"	17.5"
Total width	17.1"	18.7"	24.1"	27.6"
Total length	14.2"	16.5"	22.4"	23.7"
Total length (telescopic wheelbase)	15.2"-18.3"	17.5"-21.4"	23.4"-28.8"	25.3"-30.8"
max. load	44 lb.	66.1 lb.	110 lb.	143.3 lb.
Weight	9.2 lb.	11 lb.	16.3 lb.	20 lb.
HMV No.	10.46.02.3049			





